EUC-030SxxxDTM

Rev. A

Features

- Low THD, 10% Max up to 240 Vac
- Compact Metal Case with Excellent Thermal Performance
- Isolated 0-10V Dimmable
- Input Surge Protection: 4kV line-line, 6kV line-earth
- High Reliability & Long Lifetime: 88,000 hrs. at 75°C Case Temperature
- Suitable for Built-in Use and Class I Luminaires
- Input UVP and Input OVP
- Waterproof(IP66) and UL Dry / Damp Location
- Class 2 & SELV Output
- TYPE HL, for Use in a Class I, Division 2 Hazardous (Classified) Location
- 5 Years Warranty

Description





The *EUC-030SxxxDTM* series is a 30W, constant-current IP66 LED driver that operates from 90-305 Vac input with excellent power factor and THD feature. It is created for low bay, tunnel and street lights. The high efficiency of these drivers and compact metal case enable them to run cooler, significantly improving reliability and extending product life. To ensure trouble-free operation, protection is provided against input surge, input under voltage, input over voltage, output over voltage, short circuit, and over temperature.

Models

Output	Input	Output	Max.	Typical	Power Factor		Medel Number(2)
Current	Voltage Range(1)	Voltage Range	Output Power	Efficiency (2)	120Vac	220Vac	Model Number(3)
350 mA	90 ~ 305 Vac 127~300 Vdc	37 ~ 75 Vdc	26 W	85.0%	0.99	0.96	EUC-030S035DTM
500 mA	90 ~ 305 Vac 127~300 Vdc	29 ~ 60 Vdc	30 W	87.0%	0.99	0.96	EUC-030S050DTM
700 mA	90 ~ 305 Vac 127~300 Vdc	20 ~ 43 Vdc	30 W	85.5%	0.99	0.96	EUC-030S070DTM ⁽⁴⁾

Notes: (1) Certified input voltage range: UL, FCC 120-277Vac or 127-300Vdc; otherwise 120-240Vac or 127-250Vdc (except KS).

(2) Measured at full load and 220Vac input.

(3) SELV output.

(4) Class 2 output.

Input Specifications

Parameter	Min.	Тур.	Max.	Notes
Input Voltage	90 Vac	-	305 Vac	127 ~ 300 Vdc
Input Frequency	47 Hz	-	63 Hz	
Leakage Current	-	-	0.75 MIU	UL8750; 277Vac/60Hz

www.inventronics-co.com

Rev. A

Input Specifications (Continued)

Parameter	Min.	Тур.	Max.	Notes
Leakage Current	-	-	0.70 mA	IEC60598-1; 240Vac/ 60Hz
Input AC Current	-	-	0.35 A	Measured at full load and 120 Vac input.
Input AC Current	-	-	0.2 A	Measured at full load and 220 Vac input.
Inrush Current(I ² t)	-	-	0.002 A ² s	At 220Vac input, 25°C cold start, duration= 32.8 µs, 10%lpk-10%lpk. See Inrush Current Waveform for the details.
Power Factor	0.90	-	-	100-277Vac, 50-60Hz, 75%-100%
THD	-	-	15%	load(22.5-30W)
THD	10% 200-240Vac, 50-60Hz, 65%-100 load(19.5-30W)		200-240Vac, 50-60Hz, 65%-100% load(19.5-30W)	

Output Specifications

Parameter	Min.	Тур.	Max.	Notes
Output Current Tolerance	-8%lo	-8%lo - 8%lo At full load cond		At full load condition
Total Output Current Ripple (pk-avg)	-	50%lo	75%lo	At full load condition
Startup Overshoot Current	-	5%lo	10%lo	At full load condition
No Load Output Voltage EUC-030S035DTM EUC-030S050DTM EUC-030S070DTM			100 V 100 V 60 V	
Line Regulation	-	-	±5.0%	Measured at full load
Load Regulation	-	-	±5.0%	At 220Vac input
Turn on Dolov Timo	-	1.5 s	2.0 s	Measured at 120Vac input, 65%-100% load.
Turn-on Delay Time	-	1.0 s	1.5 s	Measured at 220Vac input, 65%-100% load.
Temperature Coefficient of Iomax	-	0.06%/°C	-	Case temperature = 0°C ~ Tc max

Note: All specifications are tested by Cree XLamp XP-G2 and typical measured at 220Vac and 25°C unless otherwise stated.

General Specifications

Parameter	Min.	Тур.	Max.	Notes
Efficiency at 120 Vac input: EUC-030S035DTM EUC-030S050DTM EUC-030S070DTM	83.0% 84.0% 83.0%	85.0% 86.0% 85.0%	- - -	Measured at full load and steady-state temperature in 25°C ambient.

www.inventronics-co.com

EUC-030SxxxDTM

Rev. A

30W Constant Current IP66 Driver

General Specifications (Continued)

Parameter	Min.	Тур.	Max.	Notes
Efficiency at 220 Vac input: EUC-030S035DTM EUC-030S050DTM EUC-030S070DTM	83.0% 85.0% 83.5%	85.0% 87.0% 85.5%	- - -	Measured at full load and steady-state temperature in 25°C ambient.
Efficiency at 277 Vac input: EUC-030S035DTM EUC-030S050DTM EUC-030S070DTM	82.0% 84.0% 83.0%	84.0% 86.0% 85.0%	- - -	Measured at full load and steady-state temperature in 25°C ambient.
MTBF	-	799,000 Hours	-	Measured at 220Vac input, 80%Load and 25°C ambient temperature (MIL-HDBK-217F)
Lifetime	-	88,000 Hours	-	Measured at 120Vac input, 80%Load and 75°C case temperature; See lifetime vs. Tc curve for the details
Operating Case Temperature for Safety Tc_s	-40 °C	-	+90 °C	
Operating Case Temperature for Warranty Tc_w	-40 °C	-	+75 °C	Case temperature for 5 years warranty. Humidity: 10% RH to 100% RH.
Storage Temperature	-40 °C	-	+85 °C	Humidity: 5% RH to 100% RH
Dimensions Inches (L × W × H) Millimeters (L × W × H)	3.46 x 2.52 x 1.26 88 x 64 x 32		6	With mounting ear 4.13 x 2.52 x 1.26 105 x 64 x 32
Net Weight	-	375 g	-	

Note: All specifications are tested by Cree XLamp XP-G2 and typical at 25°C unless otherwise stated.

Dimming Specifications

Parameter	Min.	Тур.	Max.	Notes
Absolute Maximum Voltage on the 0~10V Input Pin	-20 V	-	20 V	
Source Current on 0~10V Input Pin	0 µA	200 µA	250 µA	
Dimming Output Range	10%Iomax	-	100%lomax	
Recommended Dimming Input Range	0 V	-	10 V	

Safety & EMC Compliance

Safety Category	Standard
UL/CUL	UL 8750, UL 1310, CAN/CSA-C22.2 No. 250.13, CAN/CSA-C22.2 No. 223-M91
CE	EN 61347-1, EN61347-2-13
KS	KS C 7655

3/9

www.inventronics-co.com

EUC-030SxxxDTM

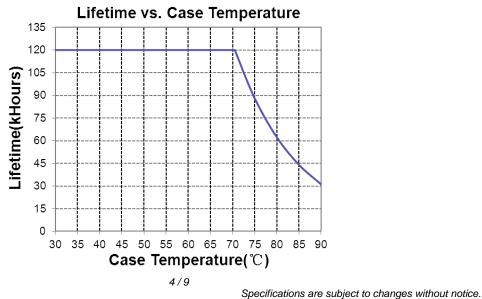
Rev. A

Safety & EMC Compliance (Continued)

EMI Standards	Notes
EN 55015 ⁽¹⁾	Conducted emission Test &Radiated emission Test
EN 61000-3-2	Harmonic current emissions
EN 61000-3-3	Voltage fluctuations & flicker
	ANSI C63.4 Class B
FCC Part 15 ⁽¹⁾	This device complies with Part 15 of the FCC Rules. Operation is subject to the following two conditions: [1] this device may not cause harmful interference, and [2] this device must accept any interference received, including interference that may cause undesired operation.
EMS Standards	Notes
EN 61000-4-2	Electrostatic Discharge (ESD): 8 kV air discharge, 4 kV contact discharge
EN 61000-4-3	Radio-Frequency Electromagnetic Field Susceptibility Test-RS
EN 61000-4-4	Electrical Fast Transient / Burst-EFT
EN 61000-4-5	Surge Immunity Test: AC Power Line: line to line 4 kV, line to earth 6 kV
EN 61000-4-6	Conducted Radio Frequency Disturbances Test-CS
EN 61000-4-8	Power Frequency Magnetic Field Test
EN 61000-4-11	Voltage Dips
EN 61547	Electromagnetic Immunity Requirements Applies To Lighting Equipment

Note: (1) This LED driver meets the EMI specifications above, but EMI performance of a luminaire that contains it depends also on the other devices connected to the driver and on the fixture itself.

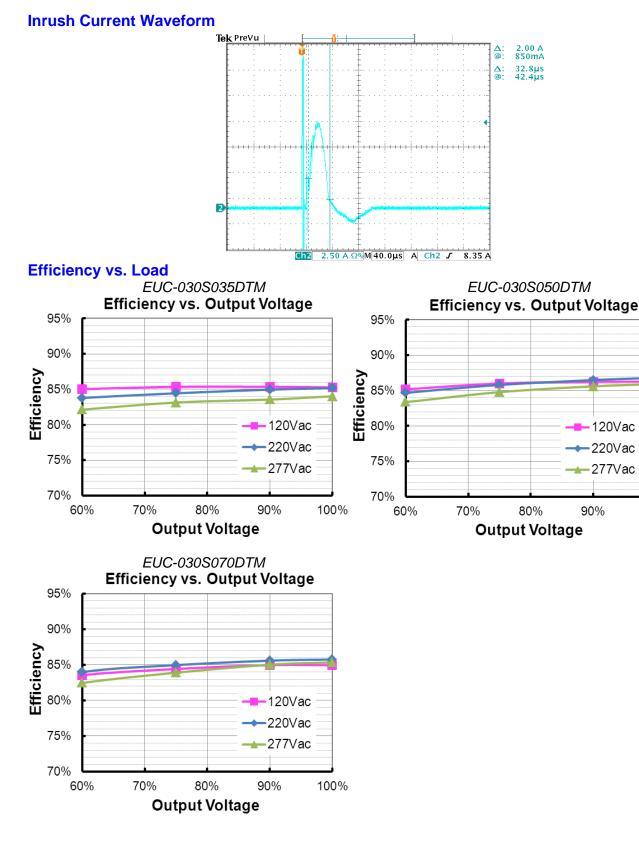
Lifetime vs. Case Temperature



100%

EUC-030SxxxDTM

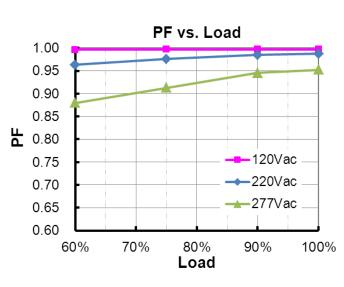
Rev. A



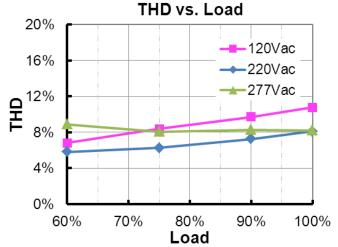
Rev. A

Power Factor

EUC-030SxxxDTM



Total Harmonic Distortion



Protection Functions

Pa	arameter	Min.	Тур.	Max.	Notes	
Over Voltage	e Protection	Limits output voltage at no load and in case the normal voltage limit fails.				
Short Circuit	Protection	Auto Recovery. No damage shall occur when any output operating in a short circuit condition. The driver shall be self-recovery when the fault condition is removed.				
Over Tempe	erature Protection	Decreases output current. Returning to normal after over temperature is removed.				
Input Under	Voltage Protection	Auto Recovery. Shut down when the input voltage falls below 90V. And the driver will restart when the input voltage is in normal.				
Input Over	Input Protection Voltage	330 Vac	340 Vac	350 Vac	Turn off the output when the input voltage exceeds protection voltage.	
Voltage Protection	Recovery Voltage	300 Vac	320 Vac	340 Vac	Auto Recovery. The driver will restart when the input voltage falls below recovery voltage.	

Rev. A

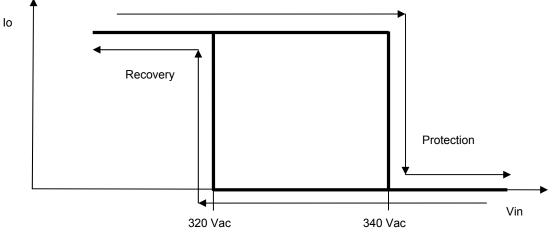
EUC-030SxxxDTM

Protection Functions (Continued)

Parameter		Min.	Тур.	Max.	Notes
Input Over Voltage Protection	Voltage Over Voltage		380 Vac		



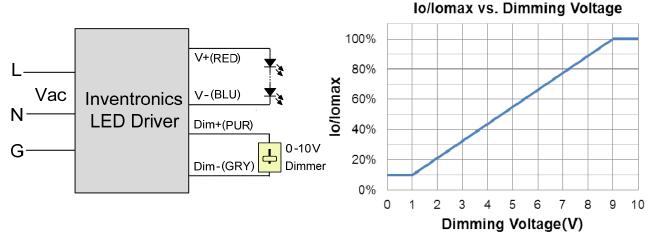
Input Over Voltage Protection Diagram



Dimming

• 0-10V Dimming

The recommended implementation is provided below.



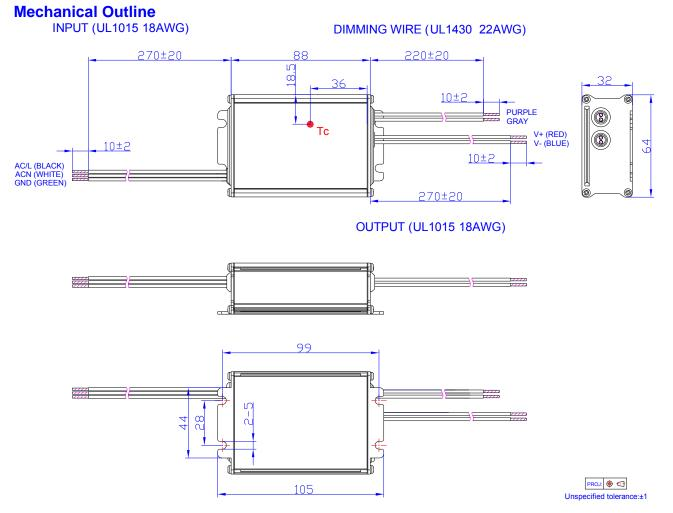


Notes:

- 1. The dimmer can also be replaced by an active 0-10V voltage source signal or passive components like resistors and zener.
- 2. Do not connect Dim- to the output V- or V+, otherwise the driver will not work properly.
- 3. If 0-10V dimming is not used, Dim+ should be open.

Rev. A

EUC-030SxxxDTM



RoHS Compliance

Our products comply with the European Directive 2011/65/EC, calling for the elimination of lead and other hazardous substances from electronic products.

EUC-030SxxxDTM

Rev. A

Revision History

Change	Rev.	Description of Change				
Date	Rev.	Item	From	То		
2017-11-30	А	Datasheet Release	/	1		

Fax: 86-571-86601139 sales