

#### Rev.C

#### **Features**

- Ultra High Efficiency (Up to 94.5%)
- Full Power at Wide Output Current Range (Constant Power)
- Adjustable Output Current (AOC) with Programmability
- Isolated 0-10V/10V PWM/Resistor Dimmable
- Dim-to-Low-Voltage(DTLV) with Standby Power ≤ 0.5W
- Maximum Dimming Level with 9V or 10V Selectable
- Fade-Time Adjustable
- Output Lumen Compensation
- End-of-Life Indicator
- Input Surge Protection: DM 6kV, CM 6kV
- All-Around Protection: OVP, SCP, OTP
- IP65 and UL Dry/Damp Location
- TYPE HL, for Use in a Class I, Division 2 Hazardous (Classified) Location
- 5 Years Warranty





## **Description**

The SUM-220SxxxHF series is a 220W, constant-current, programmable and IP65 rated LED driver that operates from 90-305Vac input with excellent power factor. Created for many lighting applications including Horticulture, High bay, etc. The high efficiency of this driver enables it to run cooler, significantly improving reliability and extending product life. To ensure trouble-free operation, protection is provided against input surge, output over voltage, short circuit, and over temperature.

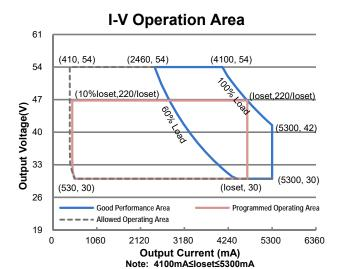
#### **Models**

Adjustable Output	Full-Power Current	Default Output	Input Voltage	Output Voltage	Max.	Typical Efficiency	Typical Power Factor		Model Number	
Current Range	Range(1)	Current	Range(2)	Range	Power			277Vac	(4)	
410-5300mA	4100-5300mA	4100mA	90~305 Vac/ 127~300 Vdc		220 W	94.0%	0.99	0.96	SUM-220S530HF	

Notes: (1) Output current range with constant power at 220W.

- (2) Certified input voltage range: UL, FCC 100-277Vac; otherwise 100-240Vac.
- (3) Measured at 100% load and 220Vac input (see below "General Specifications" for details).
- (4) SELV output.

Rev.C



**Input Specifications** 

input Specifications						
Parameter	Min.	Тур.	Max.	Notes		
Input AC Voltage	90 Vac	-	305 Vac			
Input DC Voltage	127 Vdc	-	300 Vdc			
Input Frequency	47 Hz	-	63 Hz			
Laskawa Cumant	-	-	0.75 MIU	UL 8750; 277Vac/ 60Hz		
Leakage Current	-	-	0.70 mA	IEC 60598-1; 240Vac/ 60Hz,		
I	-	-	2.24 A	Measured at 100% load and 120 Vac input.		
Input AC Current	-	-	1.20 A	Measured at 100% load and 220 Vac input.		
Inrush Current(I <sup>2</sup> t)	-	-	9.16 A <sup>2</sup> s	At 220Vac input, 25°C cold start, duration=408 µs, 10%lpk-10%lpk. See Inrush Current Waveform for the details.		
PF	0.9	-	-	At 100-277Vac, 50-60Hz, 60%-100% load		
THD	-	-	20%	(132-220W)		
THD	-	-	10%	At 220-240Vac, 50-60Hz, 75%-100% load (165-220W)		

**Output Specifications** 

Parameter	Min.	Тур.	Max.	Notes
Output Current Tolerance	-5%loset	-	5%loset	At 100% load condition
Output Current Setting(loset)				
Range				
SUM-220S530HF	410 mA	-	5300 mA	
Output Current Setting Range				
with Constant Power				
SUM-220S530HF	4100 mA	-	5300 mA	

2/11

Rev.C

**Output Specifications (Continued)** 

Parameter	Min.	Тур.	Max.	Notes
Total Output Current Ripple (pk-pk)	-	5%lomax	10%lomax	At 100% load condition. 20 MHz BW
Output Current Ripple at < 200 Hz (pk-pk)	-	2%lomax	-	At 100% load condition. Only this component of ripple is associated with visible flicker.
Startup Overshoot Current	-	-	10%lomax	At 100% load condition
No Load Output Voltage SUM-220S530HF	-	-	60V	
Line Regulation	-	-	±0.5%	Measured at 100% load
Load Regulation	-	-	±3.0%	
Turn-on Delay Time	-	-	0.5 s	Measured at 120-277Vac input, 60%-100%load
Temperature Coefficient of loset	-	0.03%/°C	-	Case temperature = 0°C ~Tc max

**General Specifications** 

Parameter	Min.	Тур.	Max.	Notes
Efficiency at 120 Vac input:				Measured at 100% load and steady-state
SUM-220S530HF	00.00/	00.00/		temperature in 25°C ambient;
lo=4100 mA lo=5300 mA	90.0% 90.0%	92.0% 92.0%	-	(Efficiency will be about 2.0% lower if
	90.070	92.070	-	measured immediately after startup.)  Measured at 100% load and steady-state
Efficiency at 220 Vac input: SUM-220S530HF				temperature in 25°C ambient;
lo=4100 mA	92.0%	94.0%	-	(Efficiency will be about 2.0% lower if
lo=5300 mA	92.0%	94.0%	-	measured immediately after startup.)
Efficiency at 277 Vac input:				Measured at 100% load and steady-state
SUM-220S530HF				temperature in 25°C ambient;
lo=4100 mA	92.0%	94.0%	-	(Efficiency will be about 2.0% lower if
lo=5300 mA	92.5%	94.5%	-	measured immediately after startup.)
Standby Power	-	-	0.5 W	Measured at 230Vac/50Hz; Dimming off
МТВБ	-	221,000 Hours	-	Measured at 220Vac input, 80%load and 25°C ambient temperature (MIL-HDBK-217F)
Lifetime	-	120,000 Hours	-	Measured at 220Vac input, 80%load and 70°C case temperature; See lifetime vs. Tc curve for the details
Lifetime	-	50,000 Hours	-	Measured at 120Vac input, 100%load and $40^{\circ}$ ambient temperature;
Operating Case Temperature for Safety Tc_s	-40°C	-	+90°C	
Operating Case Temperature for Warranty Tc_w	-40°C	-	+80°C	Case temperature for 5 years warranty Humidity: 10% RH to 95% RH
Storage Temperature	-40°C - +89		+85°C	Humidity: 5%RH to 95%RH
Dimensions Inches (L × W × H) Millimeters (L × W × H)	10.71 × 1.71 × 1.24 272 × 43.5 × 31.5			With mounting ear 11.65 × 1.71 × 1.24 296 × 43.5 × 31.5

Rev.C

**General Specifications (Continued)** 

Parameter	Min.	Тур.	Max.	Notes
Net Weight	-	800 g	-	

# **Dimming Specifications**

Pa	arameter	Min.	Тур.	Max.	Notes	
Absolute Maximum Voltage on the Vdim (+) Pin		-20 V	-	20 V		
Source Curre	ent on Vdim (+)Pin	90 µA	100 μΑ	110 µA	Vdim(+) = 0 V	
Dimming Output SUM-220S530HF Range		10%loset	-	loset	4100 mA ≤ loset ≤ 5300 mA	
Recommend Range	ed Dimming Input	0 V	-	10 V		
Dim off Volta	ge	0.35 V	0.5 V	0.65 V	Default 0-10V dimming mode.	
Dim on Volta	Dim on Voltage		0.7 V	0.85 V	Default 0-10V diffilling filode.	
Hysteresis		-	0.2 V	-		
PWM_in High	h Level	-	10V	-		
PWM_in Low	/ Level	-	0V	-		
PWM_in Free	quency Range	200 Hz	-	3 KHz		
PWM_in Duty Cycle		0%	-	100%		
PWM Dimming off		3%	5%	8%		
PWM Dimming on		5%	7%	10%		
Hysteresis	Hysteresis		2%	-		

Safety & EMC Compliance

Safety Category	Standard
UL/CUL	UL 8750,CAN/CSA-C22.2 No. 250.13
CE	EN 61347-1, EN 61347-2-13
СВ	IEC 61347-1, IEC 61347-2-13
KS	KS C 7655
EMI Standards	Notes
EN 55015 <sup>(1)</sup>	Conducted emission Test &Radiated emission Test
EN 61000-3-2	Harmonic current emissions
EN 61000-3-3	Voltage fluctuations & flicker

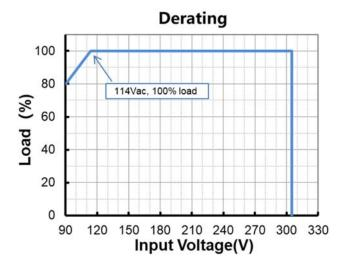
Rev.C

**Safety & EMC Compliance (Continued)** 

EMI Standards	Notes				
	ANSI C63.4 Class B				
FCC Part 15 <sup>(1)</sup>	This device complies with Part 15 of the FCC Rules. Operation is subject to the following two conditions: [1] this device may not cause harmful interference, and [2] this device must accept any interference received, including interference that may cause undesired operation.				
EMS Standards	Notes				
EN 61000-4-2	Electrostatic Discharge (ESD): 8 kV air discharge, 4 kV contact discharge				
EN 61000-4-4	Electrical Fast Transient / Burst-EFT				
EN 61000-4-5	Surge Immunity Test: AC Power Line: Differential Mode 6 kV, Common Mode 6 kV				
EN 61000-4-6	Conducted Radio Frequency Disturbances Test-CS				
EN 61000-4-3	Radio-Frequency Electromagnetic Field Susceptibility Test-RS				
EN 61000-4-8	Power Frequency Magnetic Field Test				
EN 61000-4-11	Voltage Dips				
EN 61547	Electromagnetic Immunity Requirements Applies To Lighting Equipment				
ANSI Standards	Notes				
ANSI C82.77-5	6kV combi-wave surge rating to comply with ANSI C82.77-5 CAT low				

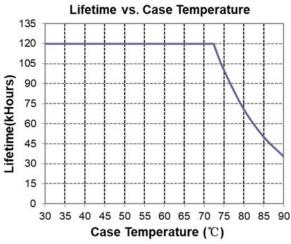
**Note:** (1) This LED driver meets the EMI specifications above, but EMI performance of a Luminaire that contains it depends also on the other devices connected to the driver and on the fixture itself.

# **Derating**

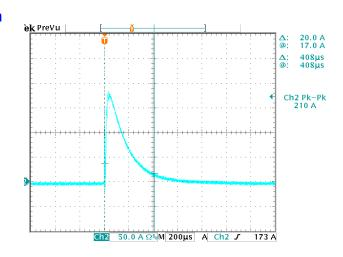


Rev.C

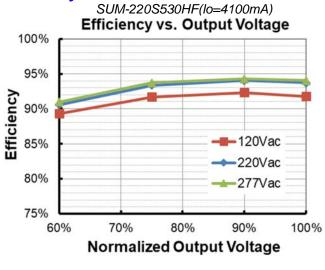
# Lifetime vs. Case Temperature

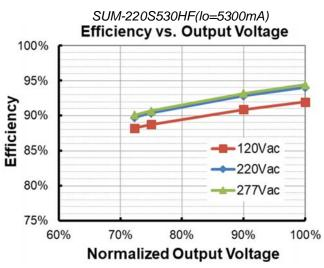


#### **Inrush Current Waveform**





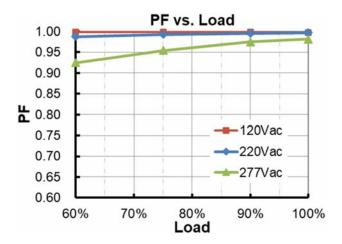




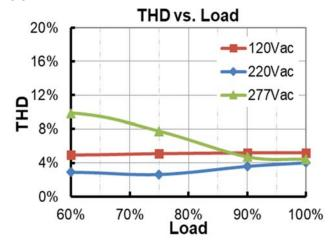
6/11

Rev.C

## **Power Factor**



## **Total Harmonic Distortion**



# **Protection Functions**

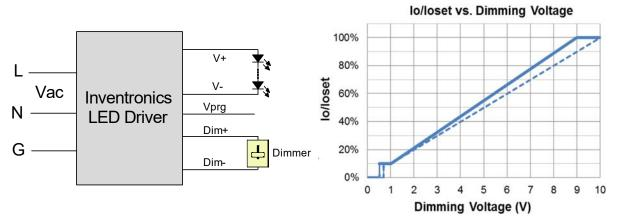
Parameter	Notes					
Over Voltage Protection	Limits output voltage at no load and in case the normal voltage limit fails.					
Short Circuit Protection	Auto Recovery. No damage will occur when any output is short circuited. The output shall return to normal when the fault condition is removed.					
Over Temperature Protection	Decreases output current, returning to normal after over temperature is removed.					

Rev.C

# **Dimming**

### 0-10V Dimming

The recommended implementation of the dimming control is provided below.



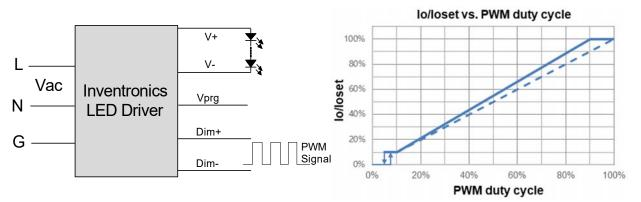
Implementation 1: Positive logic

#### Notes:

- 1. Do NOT connect Dim- to the output V- or V+, otherwise the driver will not work properly.
- 2. The dimmer can also be replaced by an active 0-10V voltage source signal or passive components like zener.

## 10V PWM Dimming

The recommended implementation of the dimming control is provided below.



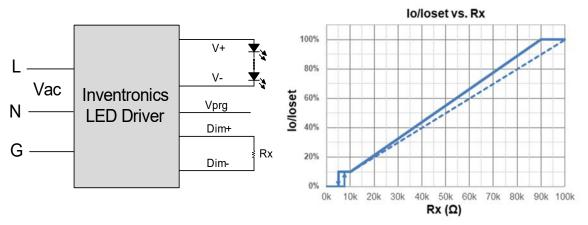
Implementation 2: Positive logic

Notes: Do NOT connect Dim- to the output V- or V+, otherwise the driver will not work properly.

Rev.C

#### Resistor Dimming

The recommended implementation of the dimming control is provided below.



Implementation 3: Positive logic

Notes: Do NOT connect Dim- to the output V- or V+, otherwise the driver will not work properly.

#### Output Lumen Compensation

Output Lumen Compensation (OLC) may be used to maintain constant light output over the life of the LEDs by driving them at a reduced current when new, then gradually increasing the drive current over time to counteract LED lumen degradation.

## Maximum Dimming Level with 9V or 10V Selectable

The maximum dimming level can be set as corresponding dimming voltage is 9V or 10V by Inventronics Multi Programmer,9V is default.

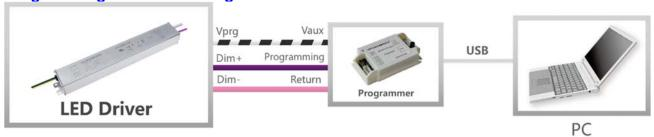
## • Fade Time Adjustable

Soft-start time and dimming slope can be adjusted by Inventronics Multi Programmer to get customized fade time experience, disable mode is default.

#### End Of Life

End-of-Life (EOL) is providing a visual notification to a user that the LED module has reached the end of manufacturer-specified life and that the replacement is recommended. Once active, an indication is given at each power-up of the driver, which the driver indicates this through a lower light output during the first 1 minute before normal operation is continued.

## **Programming Connection Diagram**



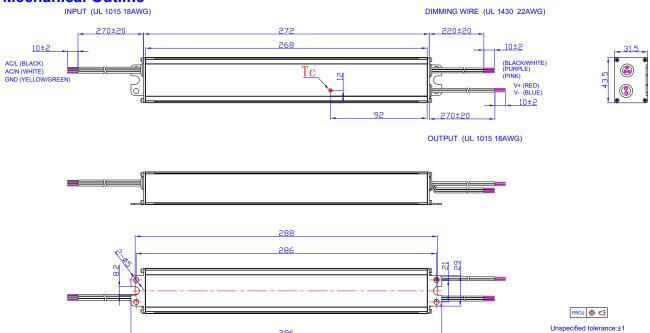
Note: The driver does not need to be powered on during the programming process.

9/11

Rev.C

Please refer to <u>PRG-MUL2</u> (Programmer) datasheet for details.

## **Mechanical Outline**



# **RoHS Compliance**

Our products comply with reference to RoHS Directive (EU) 2015/863 amending 2011/65/EU, calling for the elimination of lead and other hazardous substances from electronic products.



Rev.C

220W Programmable IP65 Driver

## **Revision History**

Change	Rev.	Description of Change					
Date		Item	From	То			
2022-03-25	Α	Datasheet Release	/	/			
2022-04-02	В	Mechanical Outline	/	Updated			
2023-02-09	С	Dimming	10V PWM Dimming	Updated			